


Large Synoptic Survey Telescope (LSST) LSST DM Raw Image Archiving Service Test Specification

Michelle Butler, Jim Parsons, Michelle Gower

LDM-538

Latest Revision: 2018-07-07


Draft Revision NOT YET Approved – This LSST document has been approved as a Content-Controlled Document by the LSST DM Change Control Board. If this document is changed or superseded, the new document will retain the Handle designation shown above. The control is on the most recent digital document with this Handle in the LSST digital archive and not printed versions. Additional information may be found in the corresponding DM RFC. – Draft Revision NOT YET Approved



Abstract

This document describes the detailed test specification for the LSST DM Raw Image Archiving Service. This is a specific DM test, and will grow as more tests are needed for the entire environment. This includes two individual tests for the overall raw image creation and ingest into the permanent record of the survey.






Latest Revision 2018-07-07

LDM-538

Change Record

Version	Date	Description	Owner name
	2018-04-18	initial release - draft version	Michelle Butler


Document source location: https://github.com/lsst/ldm-538




LDM-538

Contents

1	Introduction	1
	1.1 Objectives	1
	1.2 Definitions, Acronyms, and Abbreviations	1
	1.3 Scope	2
	1.4 Applicable Documents	3
	1.5 References	3
2	Approach	4
	2.1 Tasks and criteria	4
	2.2 Features to be tested	5
	2.3 Features not to be tested	5
	2.4 Pass/fail criteria	5
	2.5 Suspension criteria and resumption requirements	5
3	Test Specification Design	5
	3.1 RAS-00: Raw Image Archive Service	5
	3.1.1 Objective	5
	3.1.2 Test case identification	5
4	Test Case Specification	6
	4.1 RAS-00-00: Writing well-formed raw image	6
	4.1.1 Requirements	6
	4.1.2 Test items	6
	4.1.3 Intercase dependencies	6
	4.1.4 Environmental needs	7
	4.1.5 Input specification	7
	4.1.6 Output specification	7
	4.1.7 Procedure	7
	4.2 RAS-00-10: Raw images in Observatory Operations Data Service	8
	4.2.1 Requirements	8



4.2.2 Test items	8
4.2.3 Intercase dependencies	8
4.2.4 Environmental needs	9
4.2.5 Input specification	9
4.2.6 Output specification	10
4.2.7 Procedure	10
4.3 RAS-00-20: Raw images are part of permanent record of survey via DBB	10
4.3.1 Requirements	10
4.3.2 Test items	11
4.3.3 Intercase dependencies	11
4.3.4 Environmental needs	11
4.3.5 Input specification	12
4.3.6 Output specification	12
4.3.7 Procedure	12
4.4 RAS-00-30: Raw Image Archiving Availability, Throughput, Reliability, and Hetero-	
geneity	13
4.4.1 Requirements	13
4.4.2 Test items	13
4.4.3 Intercase dependencies	14
4.4.4 Procedure	14



LSST DM Raw Image Archiving Service Test Specification

1 Introduction

This document specifies the test procedure for the LSST DM Raw Image Archiving Service.

The LSST DM Raw Image Archiving Service is the component of the LSST system which is responsible for:

- The creation of a well-formed raw image;
- Providing fast access to the raw image by the Observatory Operations staff;
- Saving the raw image into the permanent record of the survey;

A full description of this service is provided in §5.1.1 of LDM-148 and §2.2 (which describes LSSTCam Archiving Service), §2.3 (Spectrograph Archiving Service) and §2.6 (Observatory Operations Data Service) of LDM-230.

1.1 Objectives


This document builds on the description of LSST Data Management's approach to testing as described in LDM-503 to describe the detailed tests that will be performed on the LSST DM Raw Image Archiving Service as part of the verification of the DM system.

It identifies test designs, test cases and procedures for the tests, and the pass/fail criteria for each test.

1.2 Definitions, Acronyms, and Abbreviations

Acronym	Description	
ATS	Auxiliary Telescope System	
CCD	Charge-Coupled Device	
DAQ	Data AcQuisition (system)	
DBB	Data BackBone	
DM	Data Management	

DRAFT NOT YET APPROVED – The contents of this document are subject to configuration control by the LSST DM Change Control Board. – DRAFT NOT YET APPROVED



rvice LDM-538


DMCS	DM Control System AAA: Authentication Authorization and Accounting	
DMHS	Data Management Header Service	
DMS	Data Management Sub-system	
EFD	Engineering Facilities Database	
L1	Level 1 (ambiguous could mean milestone or processing)	
LDM	LSST Data Management (handle for controlled documents)	
LSE	LSST Systems Engineering (Document Handle)	
LSST	Large Synoptic Survey Telescope	
OCS	Observatory Control System	
OODS	Observatory Operations Data Service	
RAS	Raw image Archive Service (Tag for requirements)	
STS	System Test Specification	

1.3 Scope

This document describes the test procedures for the Raw Image Archiving Service which includes parts from each of the following components of the LSST system (as described in LDM-148):

- OCS
- Camera DAQ
- DM Header Service
- EFD Large File Annex (limited to communication between the DM Header Service and the Archivers)
- DM OCS Bridge
- DMCS
- Archiver
- Catch-up Archiver
- Alert Processor
- ATS Achiver

DRAFT NOT YET APPROVED – The contents of this document are subject to configuration control by the LSST DM Change Control Board. – DRAFT NOT YET APPROVED



Latest Revision 2018-07-07

- Data Forwarders
- Observatory Operations Data Service
- Data Backbone Services

1.4 Applicable Documents

- LSE-209 Software Component to Observatory Control System (OCS) Interface
- LSE-68 Camera Data Acquisition Interface
- LSE-70 System Communication Protocol Interface
- LSE-72 Data Management OCS Software Communication Interface
- LDM-148 LSST DM System Architecture
- LDM-294 LSST DM Organization & Management
- LDM-503 LSST DM Test Plan
- LSE-61 LSST DM Subsystem Requirements
- LSE-163 LSST Data Products Definition Document
- LSE-29 LSST Data Products Definition Document

1.5 References

- [1] [LSE-29], Claver, C.F., The LSST Systems Engineering Integrated Project Team, 2017, LSST System Requirements (LSR), LSE-29, URL https://ls.st/LSE-29
- [2] **[LSE-68]**, Dubois-Felsmann, G., 2015, *Camera Data Acquisition Interface*, LSE-68, URL https://ls.st/LSE-68
- [3] **[LSE-61]**, Dubois-Felsmann, G., Jenness, T., 2017, *LSST Data Management Subsystem Requirements*, LSE-61, URL https://ls.st/LSE-61
- [4] **[LSE-72]**, Dubois-Felsmann, G., Schumacher, G., Selvy, B., 2014, *OCS Command Dictionary for Data Management*, LSE-72, URL https://ls.st/LSE-72
- [5] [LSE-163], Jurić, M., et al., 2017, LSST Data Products Definition Document, LSE-163, URL https://ls.st/LSE-163
- [6] **[LDM-148]**, Lim, K.T., Bosch, J., Dubois-Felsmann, G., et al., 2017, *Data Management System Design*, LDM-148, URL https://ls.st/LDM-148

DRAFT NOT YET APPROVED – The contents of this document are subject to configuration control by the LSST DM Change Control Board. – DRAFT NOT YET APPROVED

- [7] [LSE-209], Lotz, P., 2016, Software Component to OCS Interface, LSE-209, URL https://ls. st/LSE-209
- [8] [LSE-70], Lotz, P., 2016, System Communication Protocol Interface, LSE-70, URL https: //ls.st/LSE-70
- [9] **[LDM-503]**, O'Mullane, W., Jurić, M., Economou, F., 2017, *Data Management Test Plan*, LDM-503, URL https://ls.st/LDM-503
- [10] **[LDM-294]**, O'Mullane, W., Swinbank, J., Jurić, M., DMLT, 2017, *Data Management Organization and Management*, LDM-294, URL https://ls.st/LDM-294
- [11] **[LDM-230]**, Petravick, D., Gelman, M., 2017, *Concept of Operations for the LSST Data Facility Services*, LDM-230, URL https://ls.st/LDM-230

2 Approach


The major activities to be performed are to:

- Show successful integration between Telescope subsystems and L1 Archiver Service;
- Show successful integration between L1 Archiver Service and OODS;
- Show successful integration between L1 Archiver Service and DBB;

2.1 Tasks and criteria

The following are the major items under test:

- Create a well-formed raw image with data acquired from the Camera DAQ and the DM Header Service;
- Save a raw image in the OODS cache and access it using normal LSST mechanisms (e.g., "Data Butler");
- Ingest a raw image into the DBB;



2.2 Features to be tested

Do the following satisfy the requirements described in LSE-61?

- Completeness and correctness of the raw images including format, metadata, and image data;
- Raw data access;
- Archiving of raw images;

2.3 Features not to be tested

This document describes the end-to-end testing of various components that comprise the Raw Image Archiving service. It does not include tests internal to a single component. Also this test specification does not extend beyond the positive pass/fail options.

2.4 Pass/fail criteria

The results of all tests will be assessed using the criteria described in LDM-503 §4.

2.5 Suspension criteria and resumption requirements

Currently not applicable.

3 Test Specification Design


3.1 RAS-00: Raw Image Archive Service

3.1.1 Objective

This test specification demonstrates the successful writing of a well-formed raw image to the permanent record of the survey and for rapid access for Observatory Operations staff.

3.1.2 Test case identification

	Test Case	Description
--	-----------	-------------



LDM-538

RAS-00-00	Tests that well-formed raw image can be written
RAS-00-10	Tests that the raw image can be accessed via the OODS
RAS-00-20	Tests that the raw image has been archived in the DBB
RAS-00-30	Overall testing of availability, throughput, reliability, and
	heterogeneity

4 Test Case Specification

4.1 RAS-00-00: Writing well-formed raw image

4.1.1 Requirements

- DMS-REQ-0018
- DMS-REQ-0020
- DMS-REQ-0265
- DMS-REQ-0068
- DMS-REQ-0024
- DMS-REQ-0315
- DMS-REQ-0284 (limited to the completeness of raw image creation)

4.1.2 Test items


This test will check:

- The successful integration of the Pathfinder components with the DM Header Service and the L1 Archiver;
- That the raw images are well-formed and meet specifications in change-controlled documents LSE-61;

4.1.3 Intercase dependencies

None

DRAFT NOT YET APPROVED – The contents of this document are subject to configuration control by the LSST DM Change Control Board. – DRAFT NOT YET APPROVED



4.1.4 Environmental needs

4.1.4.1 Hardware

- L1 test stand
- Test machine for LSST Monitoring Service

4.1.4.2 Software

- L1 software and services needed to create raw image
- LSST Monitoring Service and plugins specific to monitoring L1 Test Stand and services

4.1.5 Input specification

None


4.1.6 Output specification

• Raw image(s) that follow specifications defined in change-controlled document LSE-61;

4.1.7 Procedure

Repeat the following steps for each of the different cameras (ATScam, LSSTCam) and sensors (Science, Wavefront, and Guider):

- Configure system to pull appropriate data from the DAQ emulator;
- Acquire raw data from DAQ readout and DMHS;
- Fetch data and reassemble correctly, regardless of CCD/Sensor manufacturer type (two different types will be used);
- Check Completeness and correctness of the raw images including format, metadata, and image data;



- Check proper fetch and reassembly of image data from camera DAQ (correct format and data);
- Check proper merge of header service data with image data;
- Check correct insertion of exposure specific data needed in the data file that is not supplied by header service;
- Check minimum required metadata (from requirements document LSE-61) exists in raw image header;
- Check that the checksum of the file matches the previously calculated value that will be passed on to downstream services;
- Check confirmation that the data files arrive at their destination intact;
- Check that LSST Monitoring Service showed the appropriate information successfully;

4.2 RAS-00-10: Raw images in Observatory Operations Data Service

4.2.1 Requirements

Requirements for the OODS

• DMS-REQ-0346

4.2.2 Test items


This test will check:

- The handoff of a raw image from the L1 Archiver to the OODS cache manager is successful;
- A recently taken raw image is accessible to the Observatory Operations staff at the base and summit;

4.2.3 Intercase dependencies

• RAS-00-00

DRAFT NOT YET APPROVED – The contents of this document are subject to configuration control by the LSST DM Change Control Board. – DRAFT NOT YET APPROVED



4.2.4 Environmental needs

4.2.4.1 Hardware To complete all tests in a manner which reflects the real system, the following hardware is needed. Note: If not testing inter-machine access, the hardware can be minimized to a single machine outside of the L1 Test Stand.

- L1 Test Stand (include hardware from RAS-00-00) + read/write access to OODS cache disk
- Test Machine for OODS cache manager with read/write access to OODS cache disk
- Test machine for Observatory Operations staff at "base" that can access OODS cache disk
- Test machine for Observatory Operations staff at "summit" that can access OODS cache disk
- Test machine for LSST Monitoring Service


Size of cache disk is determined by number of files to be included in the test.

4.2.4.2 Software The following software must be installed:

- L1 Test Stand (include software from RAS-00-00)
- OODS cache manager
- LSST Monitoring Service and plugins specific to monitoring raw images and OODS
- LSST stack for checking raw images

4.2.5 Input specification

None.



4.2.6 Output specification

- Raw image(s) that follow format defined in LSE-61;
- Database (may be SQLite file) that enables the raw image(s) to be accessed via a "Data Butler";

4.2.7 Procedure

Repeat the following steps for each of the different cameras (ATScam, LSSTCam) and sensors (Science, Wavefront, and Guider):


- Initialize all services configuring the L1 Archiver Service so that the raw images are to be saved to the OODS;
- Acquire a raw image (see RAS-00-00);
- The handoff of the raw image from the L1 Archiver Service to the test OODS automatically occurs;
- For each of the expected raw images, verify that the checksum matches the original L1 checksum;
- The DM Stack shall be initialized using the loadLSST script;
- A "Data Butler" will be initialized to access the raw image repository in the OODS cache;
- For each of the expected raw images, the file will be retrieved from the "Data Butler" showing accessibility via the OODS;
- Check that LSST Monitoring Service showed the appropriate information successfully;

4.3 RAS-00-20: Raw images are part of permanent record of survey via DBB

4.3.1 Requirements

- DMS-REQ-0068
- DMS-REQ-0346
- DMS-REQ-0284 (limited to the raw image archiving completeness)

DRAFT NOT YET APPROVED – The contents of this document are subject to configuration control by the LSST DM Change Control Board. – DRAFT NOT YET APPROVED



4.3.2 Test items

This test will check:

- That the handoff of a raw image from the L1 Archiver Service to the DBB buffer manager is successful;
- That the raw image is ingested into the Data Backbone successfully;
- That the monitoring of the above items is successful;

Note: For a complete check of the various aspects of what it means for a raw image to be in the Data Backbone, see the tests for the Data Backbone.

4.3.3 Intercase dependencies

• RAS-00-00

4.3.4 Environmental needs

4.3.4.1 Hardware

- L1 Test Stand (include hardware from RAS-00-00) + read/write access to DBB buffer disk;
- Test Machine for DBB buffer manager with read/write access to DBB buffer disk;
- Test machine for each DBB endpoint with read/write access to DBB disk;
- Test machine for LSST Monitoring Service;


Size of buffer disk and DBB disk is determined by number of files to be included in the test.

Note: If not testing inter-machine operability, then the hardware can be minimized to a single machine outside of the L1 test stand.

4.3.4.2 Software

• L1 Test Stand

DRAFT NOT YET APPROVED – The contents of this document are subject to configuration control by the LSST DM Change Control Board. – DRAFT NOT YET APPROVED



- DBB buffer manager
- DBB raw image ingestion
- DBB database
- LSST Monitoring Service and plugins specific to monitoring raw images, DBB buffer manager, and DBB

4.3.5 Input specification

None

4.3.6 Output specification


- Raw image(s) are saved to storage and replicated to correct locations with checksums that match original L1 checksum;
- Database containing information of the following types: physical, location, science metadata, provenance as specified in LSE-61;
- Both image(s) and database entries replicated correctly;

4.3.7 Procedure

Repeat the following steps for each of the different cameras (ATScam, LSSTCam) and sensors (Science, Wavefront, and Guider):

- Initialize all services configuring the L1 Archiver Service so that the raw images are to be archived to the DBB;
- Acquire a raw image (see RAS-00-00);
- After the automatic handoff of the raw image between the L1 Archiver Service and the DBB buffer manager, the raw image will automatically be ingested into the Test Data Backbone;
- Check that the raw image is accessible at each test DBB endpoint and matches original L1 checksum;

DRAFT NOT YET APPROVED – The contents of this document are subject to configuration control by the LSST DM Change Control Board. – DRAFT NOT YET APPROVED



LDM-538

- Check that LSST Monitoring Service showed the appropriate information successfully;
- More complete tests of the DBB can be done by running the DBB service tests on the raw image(s). These would check correctness and completeness of the data stored in the database as well as checking that the file has been replicated to all required places;

4.4 RAS-00-30: Raw Image Archiving Availability, Throughput, Reliability, and Heterogeneity


4.4.1 Requirements

- DMS-REQ-0346
- DMS-REQ-0008
- DMS-REQ-0162
- DMS-REQ-0165
- DMS-REQ-0167
- DMS-REQ-0314
- DMS-REQ-0318
- DMS-REQ-0309

4.4.2 Test items

This test will check:

- Raw Image Archiving meets availability requirements;
- Raw Image Archiving meets throughput requirements;
- Raw Image Archiving meets reliability requirements;
- Raw Image Archiving meets heterogeneity requirements;



4.4.3 Intercase dependencies

- RAS-00-00
- RAS-00-10
- RAS-00-20

4.4.4 Procedure

- For each of the requirements to be tested, run the test on each individual component;
- For DMS-REQ-0167, where there is a handoff between the major components in the Raw Image Archiving Service, repeat the tests RAS-00-10 and RAS-00-20 failing a major component;
- For end-to-end tests that include downstream services/components, refer to the downstream service/component test specifications;